# CASP 13 Assembly assisted

Riviera Maya, Dec 2018

Jose Duarte, Dmytro Guzenko RCSB Protein Data Bank, UC San Diego

## **Data-assisted predictions**

- SAXS/SANS: 7 targets
- X-links: 7 targets
- NMR: 1 target

0985 (A2): SAXS (A1 in regular predictions)

0980 (A2B2): NMR, SAXS 0968 (A2B2): SAXS, X-links, x-links

> CASP: Image redacted

0981 (A3): SAXS, X-links

iks

CASP: Image redacted

0999 (A2): SAXS, X-links

0953 (A3B1): SAXS,SANS, X-links

0957 (A1B1): SAXS, X-links, x-links

## Scores used in assisted assembly assessment

4 scores used for assembly assessment:

Interface Contact Score (F1)

Interface Patch Score (Jaccard)

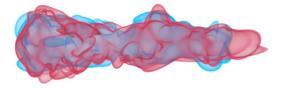
**Oligomeric IDDT** 

Oligomeric TM-Score

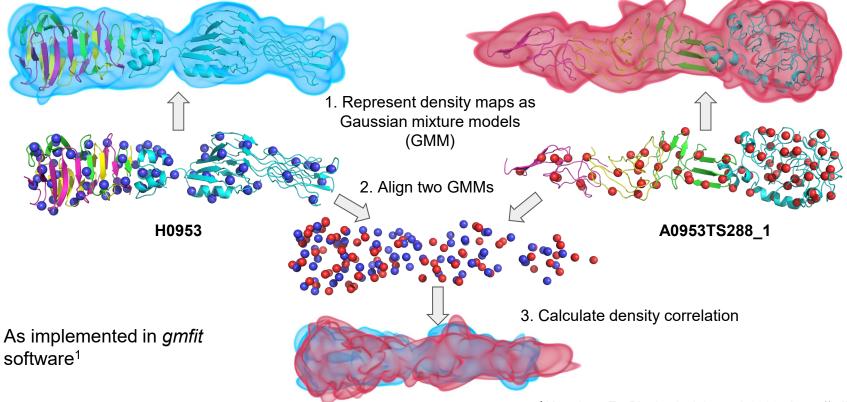
 Interface/local

 Assembly/global

An extra score not used for the main assembly category: **density correlation** 



#### Density correlation score: methodology

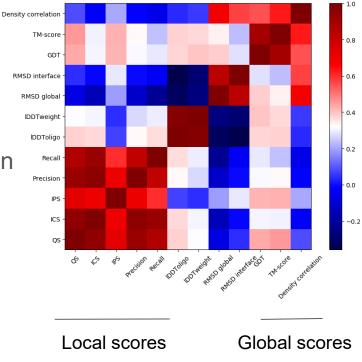


<sup>1</sup> Kawabata T., *Biophysical Journal*, 2008 - https://pdbj.org/gmfit/

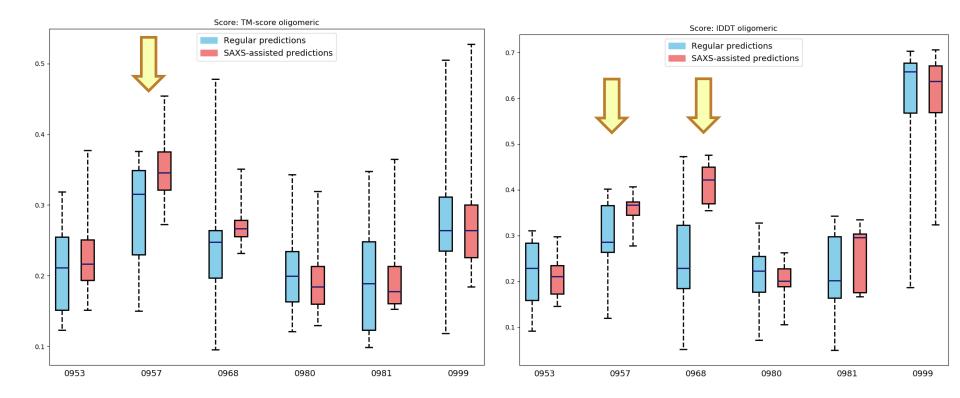
## Scores correlation

Density Correlation score:

- Is most similar to our other global scores (IDDT, TM, GDT)
- Still it captures other information not seen in other global scores
- Importantly it does not care about topology

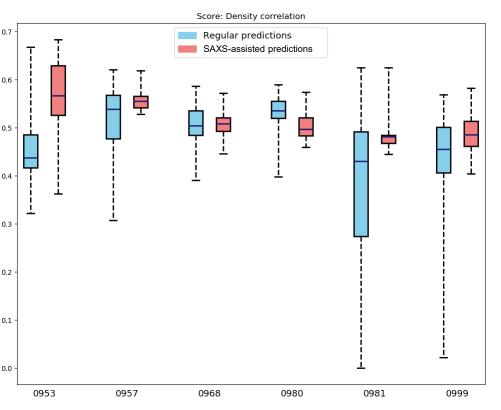


## SAXS: global scores

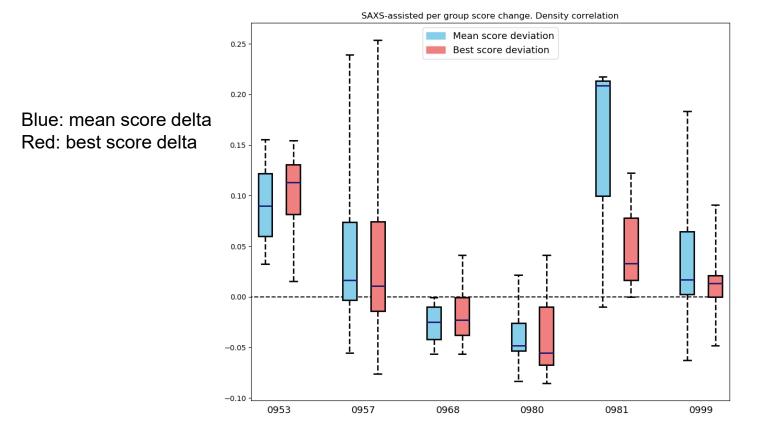


## SAXS: density correlation

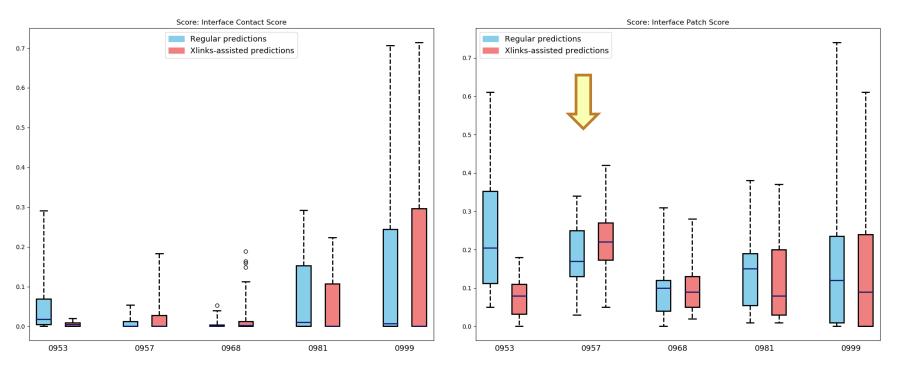
- Worst cases improved for all targets
- Average prediction improved in 4/6 targets
- Best predictions are about the same



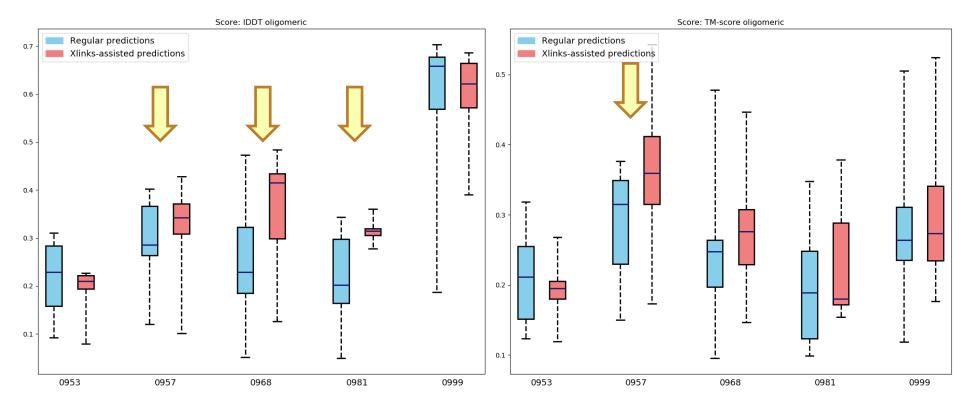
## SAXS: deltas within groups



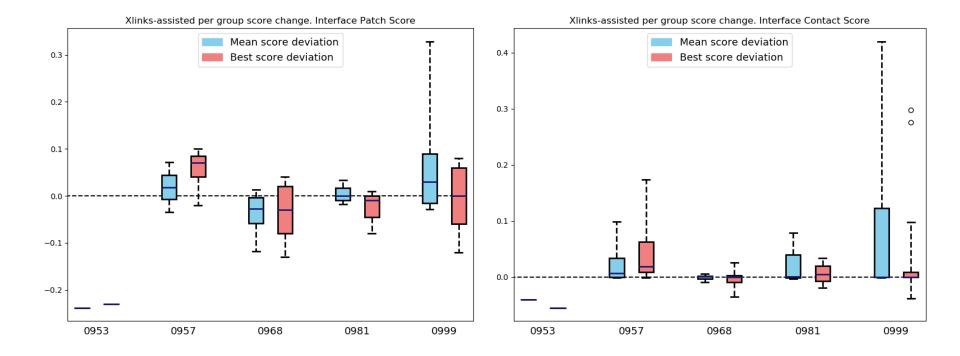
#### Xlinks: interface scores



## Xlinks: global scores

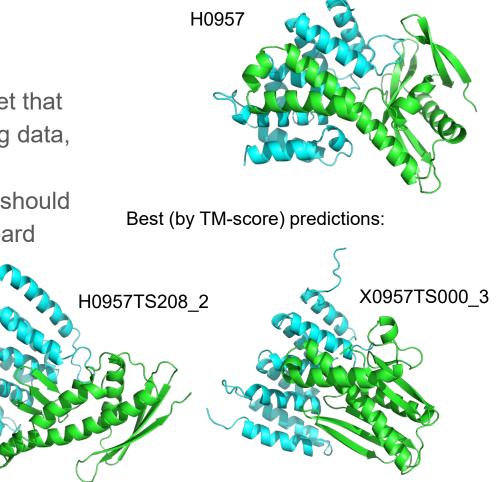


## X-links: deltas within groups



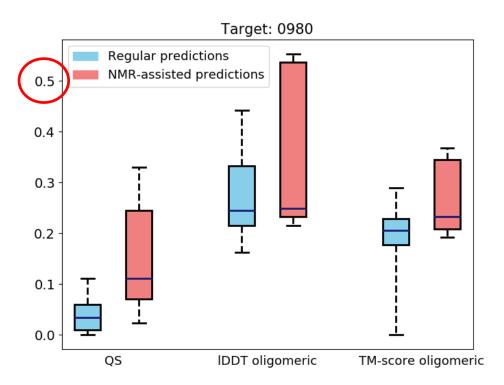
# Xlinks highlight

- H0957 appears to be the only target that has benefitted from the crosslinking data, by all metrics.
- In theory, interface contact scores should have been improved across the board



#### NMR assisted: interface and global scores

- H0980: classified as hard target
- Only 3 groups doing both
- NMR target released as A1B1, assembly target as A2B2. We are comparing to A1B1 for both
- Deltas per group:
  - 288: QS +0.18
  - 208, 492: around 0



## Acknowledgements

Dmytro Guzenko (see poster also!)





Andriy Kryshtafovych Bohdan Monastyrskyy



Gaetano Montelione Susan Tsutakawa Greg Hura Andras Fiser

Software:

OpenStructure and BioJava developers Takeshi Kawabata: density manipulation tools